Define Requirements in Pricing

Sales in SAP S/4HANA Cloud 1811 November 2018

CUSTOMER



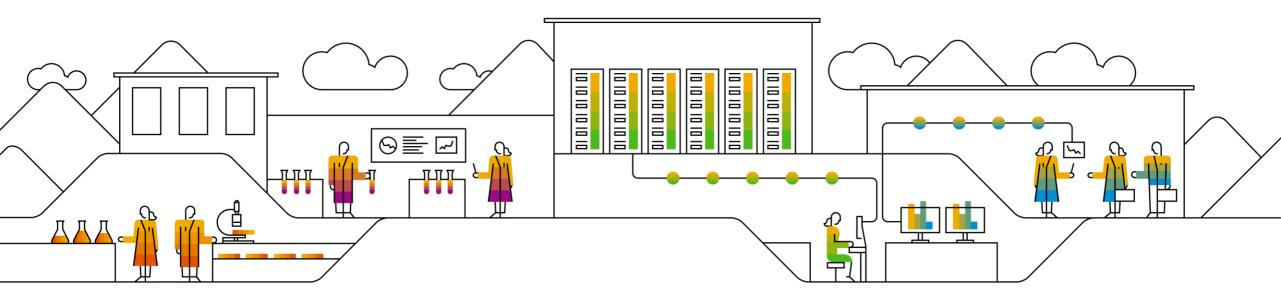
Objectives



After completing this learning module, you will be able to:

- The function provided by requirements in pricing
- How to set up the custom logic for the requirements in pricing
- How to set the routine number for the requirements in pricing
- How to assign the routine number to an access in an access sequence
- How to assign the access sequence to a condition type
- How to assign the routine number to a step in a pricing procedure
- How to set up the pricing procedure determination

The Function



The Function I



Allows you to specify whether a condition type or an access is considered during price calculation or not.

- Supports you if the requirements delivered by SAP do not match your business needs.
- You can set up custom logic for the requirements.
- You can reuse your custom logic for different condition types in pricing procedures or accesses in access sequences.
- By using the requirement for document (pre-step), you can improve the runtime performance of the pricing logic.

The Function II



Every requirement can consist of up to two types:

1. Requirement for Document (Pre-Step)

The pre-step is executed using attributes from the business document header only. It is used to decide whether the condition type or the access is taken into account at all. Only if the pre-step succeeds, a condition type or access is applicable for any of the business document items.

The implementation of this pre-step is not mandatory. The main aim of the pre-step is to improve the runtime performance of the pricing logic. Or you can use the requirement for document as a stand-alone check that checks only the header attributes.

If the pre-step fails, the condition type or access is not considered for any document item not in further calculations.

If you create a subsequent document, the pre-step is in general again checked for the target business document. Exception: For the creation of a billing document the pre-step is suppressed.

The Function III



2. Requirement for Document Item

The requirement is checked for each item individually. It represents the final decision on whether condition type or access are to be considered or not. Header and item fields are available and can be used for the requirement.

If the requirement on the item is not fulfilled, the condition cannot be added manually to this item.

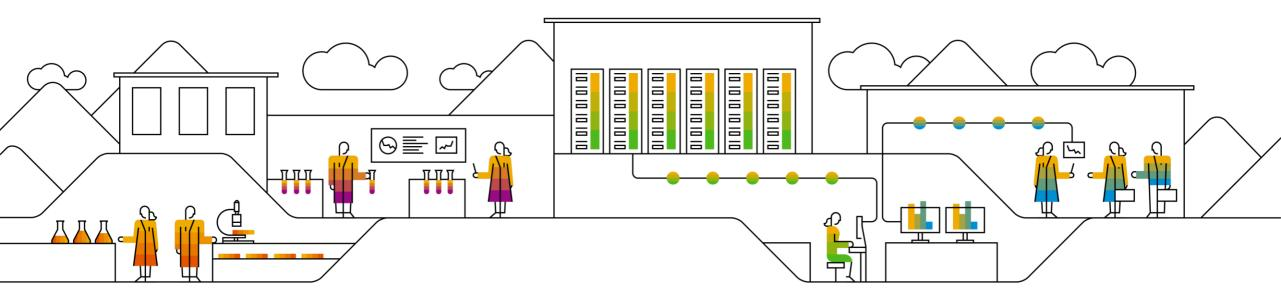
Note: The requirement on the document item is not checked for conditions that are copied from one business document to another one.

The Function IV



Note: It is not mandatory to implement both types. It is also possible to implement the prestep only, or the requirement for item only. In these cases, the requirement for item or the prestep for the not-implemented requirement is interpreted as true.


Tasks and Roles



Overview of Tasks and Required Roles

Task	Tile(s)	Business Role
Create Custom Logic	Custom Fields and Logic	SAP_BR_ADMINISTRATOR
Define Requirements in Pricing	Manage Your Solution / Subsection Configure Your Solution	SAP_BR_BPC_EXPERT
Change Access Sequence	Pricing Configuration for Sales - SAP Fiori launchpad group	SAP_BR_BPC_EXPERT
Set Condition Types for Pricing	Manage Your Solution / Subsection Configure Your Solution	SAP_BR_BPC_EXPERT
Set Pricing Procedures	Manage Your Solution / Subsection Configure Your Solution	SAP_BR_BPC_EXPERT
Set Pricing Procedure Determination	Manage Your Solution / Subsection Configure Your Solution	SAP_BR_BPC_EXPERT


Set up Custom Logic



Set up Custom Logic I

To start using extensibility, open the Custom Fields and Logic app:

- Navigate to the Custom Logic tab
- Choose the create option ('+') on the right hand side of the screen



Set up Custom Logic II

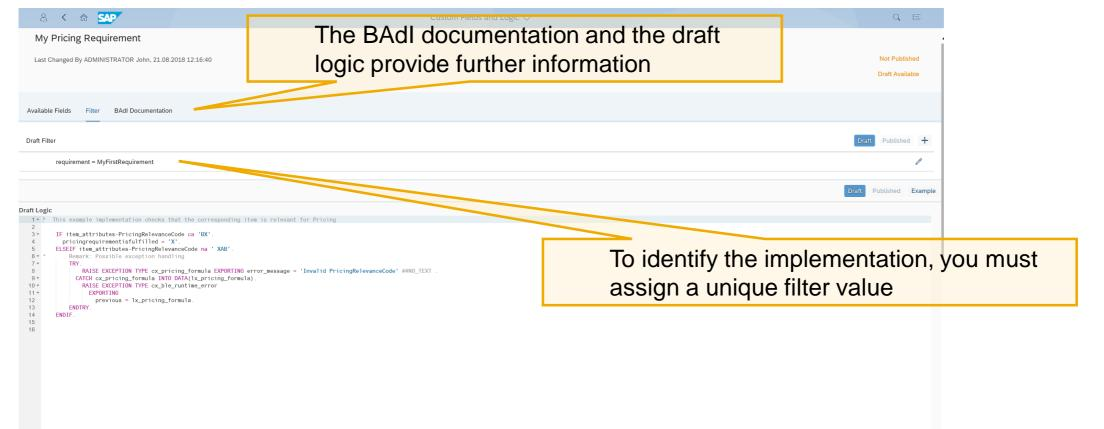
Create a new enhancement implementation:

- Business Context
 - Pricing
- BAdI Description
 - Define Requirement in Pricing for Document (for the pre-step)
 - Define Requirement in Pricing for Document Item
- Implementation Description
 - < Provide an implementation description>
- Implementation ID
 - Contains a default value that can be overwritten

Pricing	\sim
*BAdI Description:	
Define Requirement	nt in Pricing for Document Iter \sim
*Implementation De	escription:
My Pricing Require	ement
*Implementation ID	


Set up Custom Logic III

Draft, test, and publish the enhancement implementation



Test Results: Draft Lo

Define Requirement in Pricing



Define Requirement in Pricing I

Start the Manage Your Solution app:

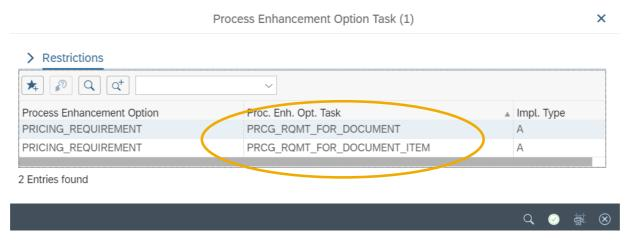
- Navigate to Configure Your Solution
- Choose the configuration item described as Configure pricing for customers and materials in sales

Manage Your Solution	CUSTOMER ADAPTATION Realize Phase			
	Configuration Items (5)			
	 Application Area	Sub Application Area	Item Name	Short Description
	Sales	Incentive and Commisions Management	Sales Commission Settlement	Set up the sales commission settlement process.
	Sales	Sales Master Data Management	Pricing	Configure pricing for customers and materials in sales.

Define Requirement in Pricing II

Choose configuration step Define Requirement in Pricing:

- Create a new entry for Registration of a Routine Number
- In the Process Enhancement Option field, select PRICING_REQUIREMENT
- Assign a routine number from 3000000 to 3009999
- Create a new entry within Assign Enhancement IDs to a Routine Number
 - You need to assign the filter value of the enhancement implementation as an identifier for your enhancement
 - Based on the process enhancement option task, you can determine whether the requirement for document or for document item is to be assigned to the corresponding routine number. It is also possible to assign both of them.



Define Requirement in Pricing III

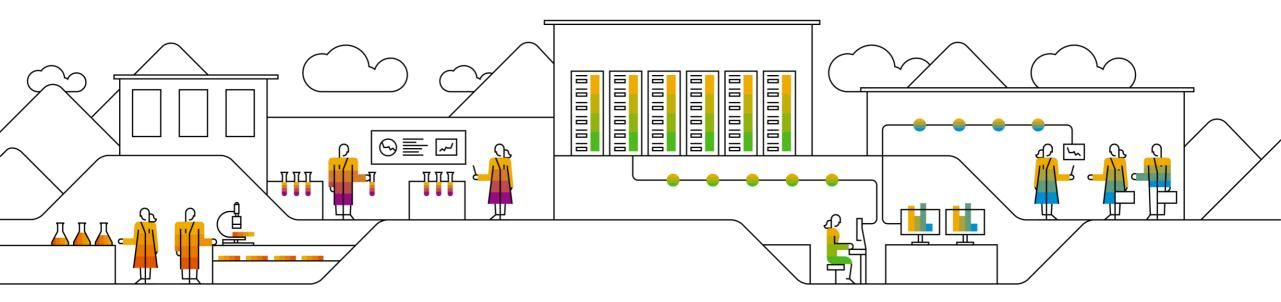
Step 1: Registration of a routine number

2 < G 👥		New Entries: Overview of Added Entries	
Select All Deselect All Conf	iguration Help More 🗸		
Dialog Structure	Registration of a Routine Number		
\sim 🗇 Registration of a Routine Number		Routine Number Routine Description	
Assign Enhancement IDs to a R	Requirement used in Pricing	3000000 My first pricing requirement	

Step 2: Assign enhancement ID(s) to a routine number

2 < 🏠 💁			New Entries: Overview of A	Added Entries	
Select All Deselect All Confi	guration Help More \checkmark				
Dialog Structure	Process Enh. Option: PRICIN	G_REQUIREMENT			
✓ ➡ Registration of a Routine Number	Routine Number: 300000	0			
🗂 Assign Enhancement IDs to a Ro					
	Assign Enhancement IDs to a Routi	ne Number			
	Process Enhancement Option Task	Description		Implementation Type	Enhancement Identifier
	PRCG_RQMT_FOR_DOCUMENT			Business Add-In (BAdI)	✓ MyFirstPrestep
	PRCG_RQMT_FOR_DOCUMENT_ITEM			Business Add-In (BAdI)	✓ MyFirstRequirement

Assign a Requirement to an Access in an Access Sequence



Assign Requirement to an Access in an Access Sequence

In the SAP Fiori launchpad group *Pricing Configuration for Sales*, open tile *Change Access Sequences Sales*:

- Copy an SAP-delivered access sequence to your custom access sequence.
- Navigate to Accesses and assign the routine number to the Requirement field.

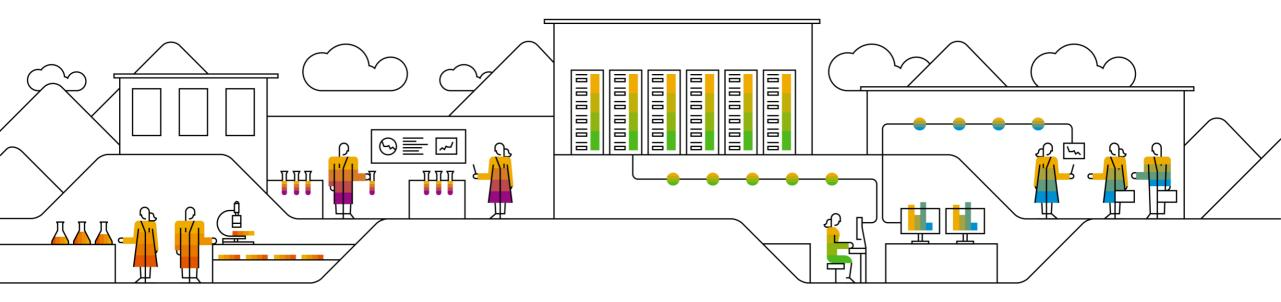
2 < G SAP				Change View	"Accesses": Overview
Undo Change Select All De	select All	More	$\mathbf{\mathbf{x}}$		
Dialog Structure	Acc	ess seq	uence: ZC01 Customer Access Sequence		
✓ ☐ Access sequences					
✓ ☐ Accesses	Overvie	w Acc	esses		
🗁 Fields	No.	I.	Description	Requirement	Exclusive
	10	307	Customer with Release Status	3000000	

Change Access

Sequences

Sales

Assign the Previously Created Access Sequence to a Condition Type



Assign Access Sequence to a Condition Type

In the Manage Your Solution app, choose Configure Your Solution. Within configuration item Configure pricing for customers and materials in sales:


- Navigate to Set Condition Types for Pricing
- Choose an existing condition type or copy an SAP-delivered condition type to your custom condition type
- Go to the condition details and enter your previously created access sequence in the corresponding field



Caution:

Please consider the consequences before changing the access sequence in a SAP-delivered condition type. For more information, see the longtext of the warning message that is displayed.

Assign Requirement to a Step in a Pricing Procedure




Assign Requirement to a Step in a Pricing Procedure

In the Manage Your Solution app, choose Configure Your Solution. Within configuration item Configure pricing for customers and materials in sales:

- Navigate to Set Pricing Procedures
- Copy an SAP-delivered pricing procedure to your custom pricing procedure
- In a step of a pricing procedure, assign the routine number to the *Requirement* field

2 < 🏠 💁	Change View "Procedures - Control Data": Overview															
New Entries Copy As Dele	ete Undo Cha	nge Sele	ct All Deselect All Co	nfiguratio	n Help	More	\sim									
Dialog Structure		Proce	dure: ZPRC01 My new Proc	edure												
✓ ☐ Procedures	Procedures - C	Control Data														
🗂 Procedures - Control Data	Reference	Step Overvi	ew													
	Step C	Cou Con	Description	From	To St	Ма	Re	Stat	Rel	Print Ty	Subtotal	Require	Alt.Calc	Alt.Con	Accoun	Accruals
	10 0	PC01	Actual Costs			~					в	2			ERL	
	20 C	PSP0	Service Price									2			ERL	
	25 0	DCM2	Customer/Material 2									2		2	ERS	
	<u>30</u> 0	PCP0	Project Price					\checkmark			E	2				
	☐ 70 C	DPD0	Price Difference									2	22		ERS	
	■ 80 C	PMP0	Manual Price			\checkmark						3000000			ERL	
	100 0)	Gross Amount								1		2			

Set Pricing Procedure Determination



Set Pricing Procedure Determination

In the Manage Your Solution app, choose Configure Your Solution. Within configuration item Configure pricing for customers and materials in sales:

- Navigate to Set Pricing Procedure Determination
- Create a new entry for the determination of your pricing procedure or change an existing one accordingly



 \rightarrow Pay attention to warnings that may occur if you change an existing entry.

Summary



You should now be able to

- The function provided by requirements in pricing
- How to set up the custom logic for the requirements in pricing
- How to set the routine number for the requirements in pricing
- How to assign the routine number to an access in an access sequence
- How to assign the access sequence to a condition type
- How to assign the routine number to a step in a pricing procedure
- How to set up the pricing procedure determination

© 2018 SAP SE or an SAP affiliate company. All rights reserved.

No part of this publication may be reproduced or transmitted in any form or for any purpose without the express permission of SAP SE or an SAP affiliate company.

The information contained herein may be changed without prior notice. Some software products marketed by SAP SE and its distributors contain proprietary software components of other software vendors. National product specifications may vary.

These materials are provided by SAP SE or an SAP affiliate company for informational purposes only, without representation or warranty of any kind, and SAP or its affiliated companies shall not be liable for errors or omissions with respect to the materials. The only warranties for SAP or SAP affiliate company products and services are those that are set forth in the express warranty statements accompanying such products and services, if any. Nothing herein should be construed as constituting an additional warranty.

In particular, SAP SE or its affiliated companies have no obligation to pursue any course of business outlined in this document or any related presentation, or to develop or release any functionality mentioned therein. This document, or any related presentation, and SAP SE's or its affiliated companies' strategy and possible future developments, products, and/or platform directions and functionality are all subject to change and may be changed by SAP SE or its affiliated companies at any time for any reason without notice. The information in this document is not a commitment, promise, or legal obligation to deliver any material, code, or functionality. All forward-looking statements are subject to various risks and uncertainties that could cause actual results to differ materially from expectations. Readers are cautioned not to place undue reliance on these forward-looking statements, and they should not be relied upon in making purchasing decisions.

SAP and other SAP products and services mentioned herein as well as their respective logos are trademarks or registered trademarks of SAP SE (or an SAP affiliate company) in Germany and other countries. All other product and service names mentioned are the trademarks of their respective companies. See http://global.sap.com/corporate-en/legal/copyright/index.epx for additional trademark information and notices.