## **Set Alternative Calculation of Condition Base Value**

SAP S/4HANA Cloud Sales 1902 Update February 2019

CUSTOMER



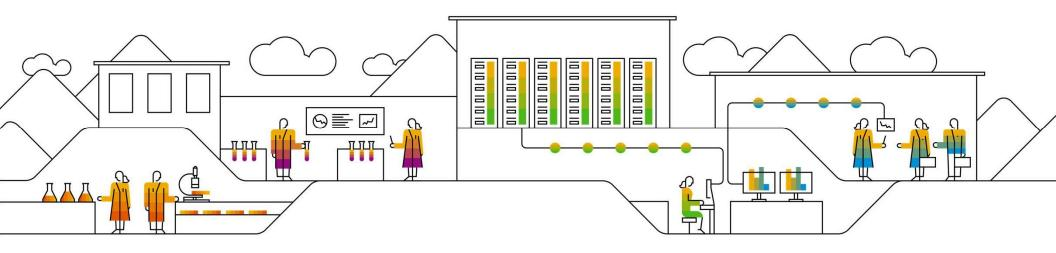
#### **Objectives**



After completing this learning module, you will know:

- The function provided with the alternative calculation of the condition base value
- How to set up the custom logic for the alternative calculation of the condition base value in a document item
- How to set the alternative calculation of the condition base value
- How to assign the routine number in a pricing procedure step
- How to set up the pricing procedure determination

## **The Function**



#### The Function

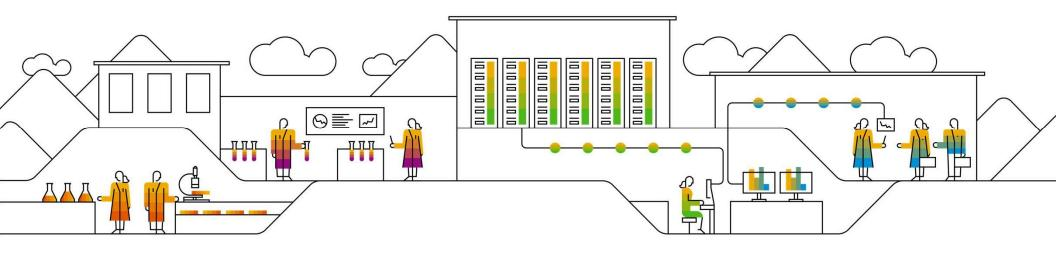


Allows you to alter the calculation of the condition base value of a condition type in pricing with the following details:

- Supports you if the SAP-delivered calculation of the condition base value does not match your business requirements
- You can override the SAP standard methods of calculating the condition base value
- You can set up custom logic for alternative calculation of the condition base value
- You can reuse your custom logic for different condition types in pricing procedures

For example, you want to implement a specific quantity conversion logic for a condition type in a given pricing procedure.

## **Set Up Custom Logic**



#### **Set Up Custom Logic I**

Start the extensibility by opening the *Custom Fields and Logic* app:


- Navigate to the Custom Logic tab
- Choose the create option ('+') on the right hand side of the screen



#### **Set Up Custom Logic II**

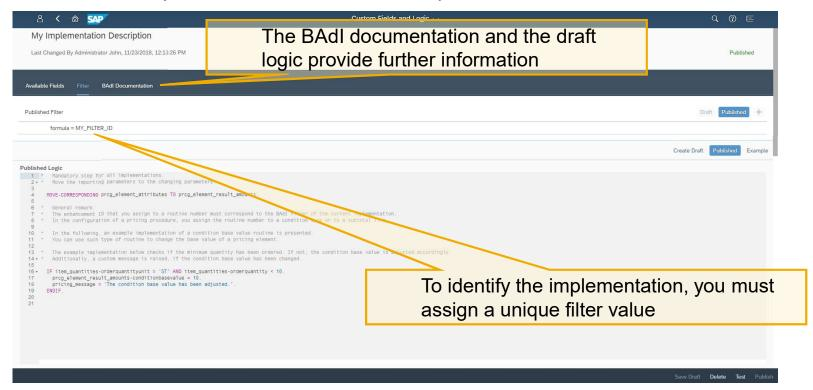
#### Create a new enhancement implementation:

- Business Context
  - Pricing
- BAdI Description
  - Define Alternative Calculation for Condition Base Value of Document Item
- Implementation Description
  - < Provide an implementation description>
- Implementation ID
  - This is defaulted, but can be overwritten




#### **Set Up Custom Logic III**

Draft, test, and publish the enhancement implementation



## **Set Alternative Calculation of**

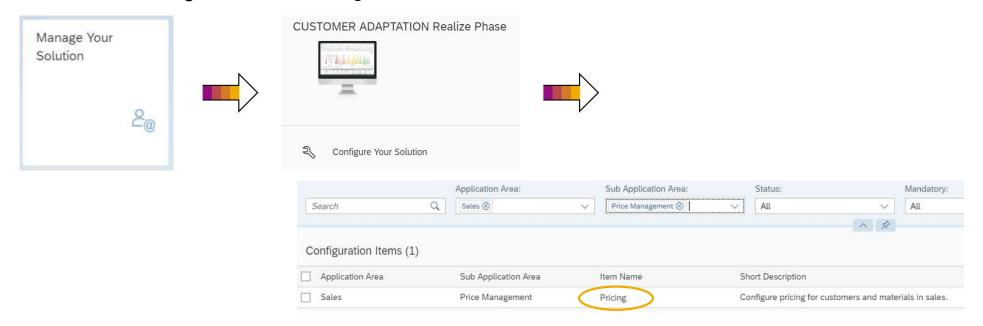
## **Condition Base Value**



#### Set Alternative Calculation of Condition Base Value I

#### Start the *Manage Your Solution* app:

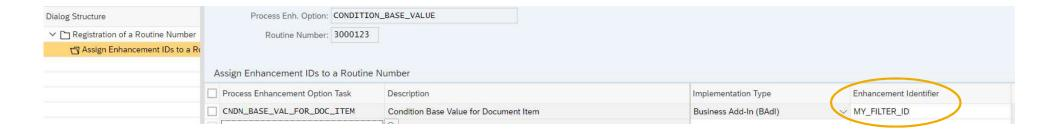
- Navigate to Configure Your Solution
- Choose the configuration item *Pricing*



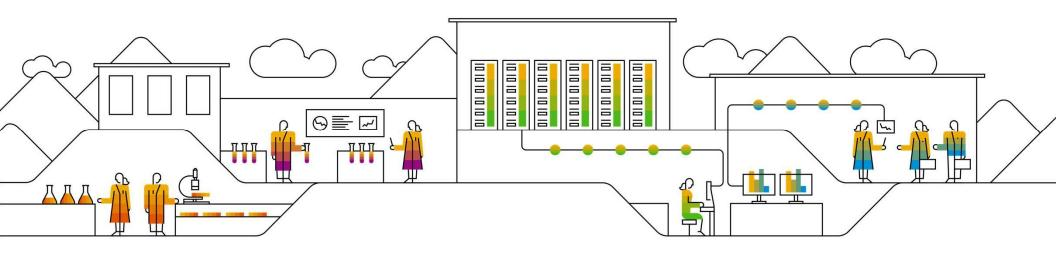
#### Set Alternative Calculation of Condition Base Value II

Choose configuration step Set Alternative Calculation of Condition Base Value:

- Create a new entry for Registration of a Routine Number
  - Assign a routine number from 3000000 to 3009999 and enter a routine description
- Create a new entry within Assign Enhancement IDs to a Routine Number
  - As a Process Enhancement Option Task choose CNDN\_BASE\_VAL\_FOR\_DOC\_ITEM
  - You need to assign the filter value of the enhancement implementation as an identifier for your enhancement



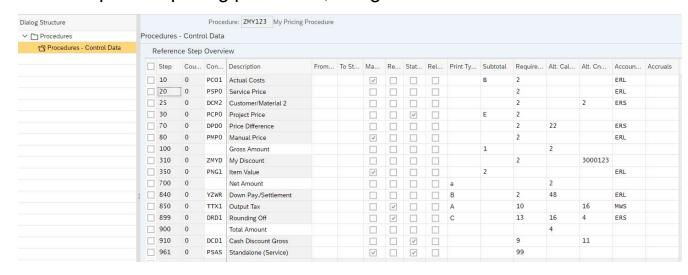
# **Assign Routine to a Pricing Procedure Step**




#### **Assign Routine to a Pricing Procedure Step**

In the *Manage Your Solution* app, choose *Configure Your Solution*. In the configuration item *Pricing* (Sales: Price Management), do the following:

- Navigate to Set Pricing Procedures
- Copy an SAP standard pricing procedure to your custom pricing procedure
- In a step of the pricing procedure, assign the routine number to the Alt. Cndn Base Value field



## **Set Pricing Procedure Determination**



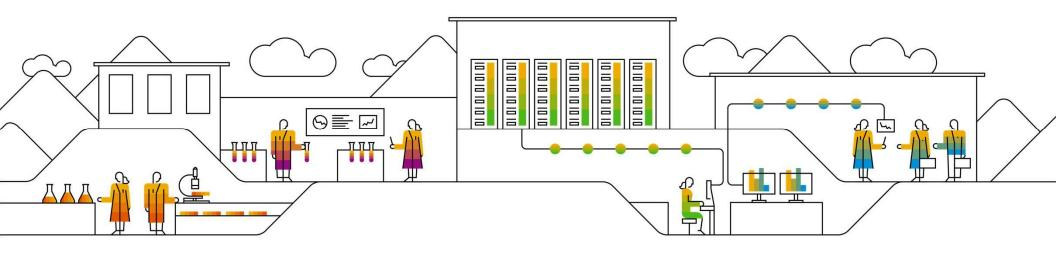
#### **Set Pricing Procedure Determination**

In the *Manage Your Solution* app, choose *Configure Your Solution*. Within configuration item *Pricing* (Sales: Price Management):

- Navigate to Set Pricing Procedure Determination
- Create a new entry for the determination of your pricing procedure



## Tasks and Roles



### **Overview of Tasks and Required Roles**

Task	App(s)	Business Role
Create Custom Logic	Custom Fields and Logic	SAP_BR_ADMINISTRATOR
Set Alternative Calculation of Condition Base Value	Manage Your Solution / Sub- section Configure Your Solution	SAP_BR_BPC_EXPERT
Set Pricing Procedures	Manage Your Solution / Sub- section Configure Your Solution	SAP_BR_BPC_EXPERT
Set Pricing Procedure Determination	Manage Your Solution / Sub- section Configure Your Solution	SAP_BR_BPC_EXPERT

#### **Summary**



You should now know:

- The function provided with the alternative calculation of the condition base value
- How to set up the custom logic for the alternative calculation of the condition base value in a document item
- How to set the alternative calculation of the condition base value
- How to assign the routine number in a pricing procedure step
- How to set up the pricing procedure determination

#### © 2019 SAP SE or an SAP affiliate company. All rights reserved.

No part of this publication may be reproduced or transmitted in any form or for any purpose without the express permission of SAP SE or an SAP affiliate company.

The information contained herein may be changed without prior notice. Some software products marketed by SAP SE and its distributors contain proprietary software components of other software vendors. National product specifications may vary.

These materials are provided by SAP SE or an SAP affiliate company for informational purposes only, without representation or warranty of any kind, and SAP or its affiliated companies shall not be liable for errors or omissions with respect to the materials. The only warranties for SAP or SAP affiliate company products and services are those that are set forth in the express warranty statements accompanying such products and services, if any. Nothing herein should be construed as constituting an additional warranty.

In particular, SAP SE or its affiliated companies have no obligation to pursue any course of business outlined in this document or any related presentation, or to develop or release any functionality mentioned therein. This document, or any related presentation, and SAP SE's or its affiliated companies' strategy and possible future developments, products, and/or platform directions and functionality are all subject to change and may be changed by SAP SE or its affiliated companies at any time for any reason without notice. The information in this document is not a commitment, promise, or legal obligation to deliver any material, code, or functionality. All forward-looking statements are subject to various risks and uncertainties that could cause actual results to differ materially from expectations. Readers are cautioned not to place undue reliance on these forward-looking statements, and they should not be relied upon in making purchasing decisions.

SAP and other SAP products and services mentioned herein as well as their respective logos are trademarks or registered trademarks of SAP SE (or an SAP affiliate company) in Germany and other countries. All other product and service names mentioned are the trademarks of their respective companies.

See <a href="http://global.sap.com/corporate-en/legal/copyright/index.epx">http://global.sap.com/corporate-en/legal/copyright/index.epx</a> for additional trademark information and notices.